





System 300

Highly elastic rail fastening for high speed and conventional rail – the established solution for slab track

Vossloh fastening systems

Based on our experience we are setting standards of the future.



High Speed on an elastic base

High speed means high dynamic forces – a test of stamina for the rail fastening system. Vossloh tension clamps for high speed traffic with more than 250 km/h ensure safe tensioning. Components with high elasticity are able to balance the dynamic track forces out in an outstanding way.



Conventional Rail – Safety on standard routes

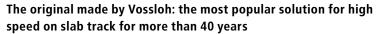
Safety and comfort are important for rail traffic. Our tension clamps provide a stable fastening solution for types of track with a permissible axle load of up to 26 t. The highly elastic components additionally ensure a comfortable journey.

System 300 - the established sleeper solution for slab track

Slab track systems optimally resist forces that are caused by high-speed trains – the track

bed course does not displace and maintenance costs are reduced.

The 300 system combines these characteristics with the advantages of concrete sleepers: Sleeper shoulders stabilize the system and deflect the forces generated by the traffic. The 300 system achieves the elasticity required for the railway tracks by its elastomer intermediate plate made of *cellentic* that rests on the rail seat and provides for optimum distribution of load.



As a pioneer for rail fastening systems, Vossloh has already been among the providers of fastening solutions for high-speed tracks since the 1970's. Today the 300 system is being used on more than 7,000 track kilometres and it is one of the most frequently used fastening solutions in this segment. All over the world, it ensures the necessary safety when trains pass the rails, sometimes at speeds of more than 350 km/h, for example in Germany, China, Austria, the Netherlands, Saudi Arabia, South Korea and Taiwan. The 300 system is a real all-rounder and forms the basis for various further developments for all laying procedures of slab tracks, e.g. the Vossloh fastening system DFF 300, 300 UTS and the sustainable further development 300 NG.



Vossloh *protect:*

The new coating for tension clamps, sleeper screws and T-head bolts (incl. nuts ans wahsers) – for a consistent and high coating quality.

Advantages

- Conventional barrier protection plus cathodic corrosion protection, preventing the base material from corroding in the event of damages, e.g. caused by flying ballast.
- Withstands extreme conditions such as high temperature fluctuations, high humidity and industrial climate (acid rains).



cellentic is an elastomer made of EPDM that ensures high stability against many types of chemical attacks. The advantage: the material provides excellent resistance to temperature, aging, and weather conditions as well as it is very stable under permanent load. *cellentic* components optimize the elasticity for a reduction of vibrations and the protection of track.

System 300

Elastic. Safe. Resilient. Flexible.

The W-shape of the Skl 15 provides safety A steel plate ensures an optimum distribution of load For meeting the required rail creep resistance two highly elastic, independently acting spring arms stead-A steel plate ensures load distribution ily hold the rail down; the middle bend acts as an addifrom the rail foot to the elastic intertional tilting protection. With its high fatigue strength, mediate plate and offers additional it resists the dynamic vertical movements that are tilting protection through its large surface. A plastic rail pad insulates the caused when the vehicle rolls over the rail. The system is maintenance-free: Due to the permanently acting rail electrically. tension, Skl and screw cannot loosen, the middle bend prevents the spring arms from plastic deformation. Angle guide plates keep the rail Highly elastic intermediate plate in the track for less vibration The angle guide plates lead the forces The elasticity of the special *cellentic* introduced into the rail by train in the material ensures stable rail deflection; concrete. In this way, the screw-dowel Vibrations and structure-borne noise combinations are not loaded by shearare minimised. ing and bending forces. Different widths can adjust the gauge. Adjustable height Securely clamped with the screw-dowel combination NG Using height adjustment plates, The high-quality dowels made of the height of the system can be regulated within 76 mm. With hightech material are extremely the optimized height adjuststrong and efficient: Lateral ment plates NG the cellentic forces are reduced, this leads to intermediate plate rests coma decrease in the load on the slah track pletely on the bearing face.





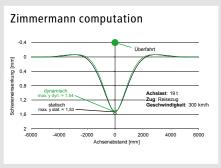
Easy handling for installation and rail maintenance due to preassembly and exchangeability

- All parts of the fastening system can be preassembled in the factory for sleepers and prefabricated elements.
- At the construction site, it will only be required to lay the rail and clamp it. That way, fastening components cannot get lost
- For welding of the rail, no fastening elements have to be removed from the support point.
- All components, including dowels, can be replaced.

Safety. Comfort. Track protection.

Travel comfort through optimum rail deflection

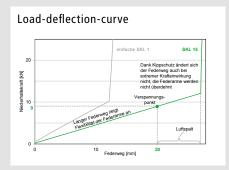
The railway track must be elastic to compensate forces caused by running trains. Because ballast is not used for slab tracks, the highly elastic *cellentic* components of the rail fastening system are designed to undertake this job. The 300 system with *cellentic* intermediate plate allows rail deflection and can optimally distribute occurring vertical forces. The result: Proctection of track. Its elasticity is adapted to the traffic load to achieve optimum rail deflection: load distribution is at the maximum without overloading the rail. Furthermore, the *cellentic* component damps the vibrations caused by the unevenness of the track and the wheels; structure-borne track vibration is minimized. The result: travel comfort, safety through smooth running, as well as increased lifetime of track components and vehicles.



Simplified demonstration: one axle of a two axle bogie

Creep resistance and rail tilting protection

To allow optimum deflection for the rail, its fastening must response in an elastic way. Therefore, the Skl 15 has a long spring deflection: When forces are applied by a train, its spring arms remain in contact with the rail foot in each situation. For this purpose, the rail is continuously clamped in a force-fitted way by the two spring arms with a spring deflection of approx. 20 mm and a toe load of approx. 9 kN. With this, a high creep resistance is also achieved: When the trains accelerate/decelerate, the rails remain in position, dangerous open fracture gaps due to broken rails are avoided. Simultaneously, a gap between the middle bend and the rail foot of the rail has exactly the play that is required for operation. If the rail tilts excessively, e.g. in narrow curves, high forces are applied to the tension clamp. The Skl 15 is able to resist them: Rail movements are limited by the middle bend after the air gap has been overcome, and the spring arms are not overstretched.



Typical field of application	High speed/Conventional rail; slab track with sleepers/supporting plates	
Axle load	≤ 26 t	
Speed	For HS: ≥ 250 km/h // for CR: ≤ 250 km/h	
Curve radius	For HS: ≥ 400 m // for CR: ≥ 150 m	
Height adjustment	- 4 mm/ + 76 mm	
Gauge adjustment	± 16 mm	
Vertical fatigue strength of Skl 15	3.0 mm	
Static stiffness of <i>cellentic</i> intermediate plate	≥ 17 kN/mm	EN 13146-9: 2011
Relation of dyn./stat. stiffness of <i>cellentic</i> intermediate plate	1.1	EN 13146-9: 2011
Toe load of Skl 15 (nominal)	9 kN	EN 13146-7: 2012
Electrical resistance	≥ 5 kOhm	EN 13146-5: 2003
Rail creep resistance	≥ 9 kN	EN 13146-1: 2012
Corrosion protection category (Skl,Ss)	C5-L (1440 h stainless)	ISO 12944
System approval/homologation		EN 13481-5: 2012

Remark: Contents, figures and technical data in this brochure display the performance of the fastening system, however, they always depend on external conditions. Please contact us to enable us to develop a solution for you that will be customized to your requirements. The information presented corresponds to the technical state at the time of printing; in the meantime, continuous research and development programmes at Vossloh could have caused adaptations of the product.

